

Our Mission

Prospect Schools is a K-12 college preparatory community where excellent teachers prepare a diverse student body to have a positive impact on society and a lifelong passion for learning.

2012

Brooklyn Prospect High School welcomed its first 9th grade class. The Class of 2022 will be our seventh graduating class.

580 Students

Total HS Enrollment

9th Grade: 149 10th Grade: 157 11th Grade: 158 12th Grade: 116

Tresha Ward

Chief Executive Officer, Prospect Schools

Kim Raccio, High School Principal

Enuma Menkiti, Director of College emenkiti@prospectschools.org

Allison Balogh, College Counselor abalogh@prospectschools.org

Krystal Bostick, College Counselor kbostick@prospectschools.org

Nora Elnagar, College Counselor nelnagar@prospectschools.org







HIGH SCHOOL

School Profile 2021-2022

CEEB CODE: 331104

3002 Fort Hamilton Pkwy, Brooklyn, NY 11218 (347) 889-7041 | brooklynprospect.org

Brooklyn Prospect High School (BPHS) is a rigorous yet supportive college-preparatory program that provides robust academic offerings in a small school setting. The only High School in the Prospect Schools Network, we guide students along the final stages of their K-12 journey and equip our graduates to meet increasing academic demands while cultivating greater self-advocacy and leadership.

GUIDING PRINCIPLES AND FEATURES

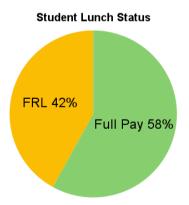
A proud founding member of the <u>Diverse Charter Schools Coalition</u>, Brooklyn Prospect HS strives to create and support inclusive learning environments where we can meet the needs of our diverse students, families and staff.

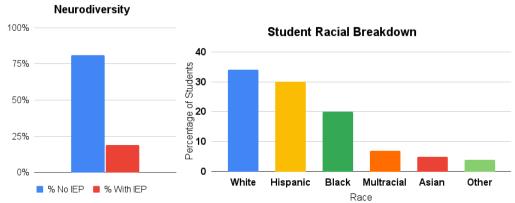
Brooklyn Prospect High School offers the globally-recognized International Baccalaureate (IB) program and is one of the only <u>non-selective IB schools</u> in New York City. As an <u>"IB for All"</u> school, our required curriculum is standardized for access and equity, and every student who comes through our doors has the opportunity to participate in the full Diploma Program (DP) without the barrier of an application or screening process.

BPHS is committed to <u>supporting the whole student</u> academically and personally. Our primary service delivery model is <u>integrated co-teaching</u> with all Math, ELA, Science, and Humanities courses led by two teachers. Students meet in <u>Advisory</u> groups 3x weekly to build community, foster an active lens towards justice, and increase their social emotional competencies (SEL). A <u>fully staffed</u> <u>team</u> of Social Workers, Academic Counselors, College and Career Counselors, and Deans support a variety of student needs.

OUR COMMUNITY

At Brooklyn Prospect, there is no single racial or ethnic majority amongst our student body and 55% of employees identify as persons of color. Nearly half of students qualify for Free or Reduced Lunch, and 20% have IEPs or 504 plans. Located in the neighborhood of Windsor Terrace, we house students from a diverse array of Brooklyn communities such as Sunset Park, Park Slope, Borough Park, Kensington, and Flatbush.





Academic Program

DIPI OMA PATHWAYS

NYS Regents Diploma

44 credits including:

- (8) ELA
- (8) Social Studies
- (6) Math
- (6) Science
- (2) World Language
- (4) Physical Education
- (1) Health
- (2) Art
- (7) Elective
- + Regents Exams

BPHS Diploma with Regents

45 credits including:

- (8) ELA
- (8) Social Studies
- (8) Math
- (8) Science
- (6) World Language
- (4) Physical Education
- (1) Health
- (2) Elective
- + Regents Exams

- Students are encouraged to pursue the most challenging course of study throughout their time at Brooklyn Prospect, with consideration of their interests and post-secondary goals.
- Starting in 9th grade, students may opt into Embedded Honors opportunities.
- By 11th grade, they may choose to pursue either the full IB Diploma Program or to be an IB Course Candidate.
- All graduating students earn a NY State Regents
 Diploma. The Brooklyn Prospect Diploma goes beyond
 these requirements to ensure all students are fully
 college-ready.

INTERNATIONAL BACCALAUREATE DIPLOMA PROGRAM

Students pursuing the IB Diploma are required to complete:

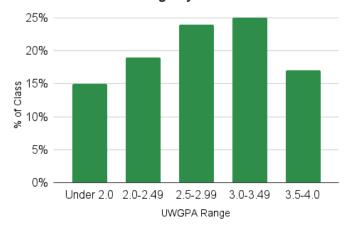
- 3 High Level (HL) and 3 Standard Level (SL) 2year courses
- Official IB exams at each course's conclusion
- Internal and External IB Assessments for each IB course
- IB "Core":
 - Theory of Knowledge 3-semester course
 - 150 Creativity, Action, and Service (CAS) hours
 - 4,000-Word Extended Essay exploring an original research question

Approximately 40% of students pursue the IB Diploma Program each year.

CLASS OF 2022 ACADEMIC PROFILE

- 40% of students in the IB Diploma Program
- Average SAT Scores as of April 2021:
 - EBRW: 533 | Math: 510

UWGPA Range by % of Class



IB Course Offerings

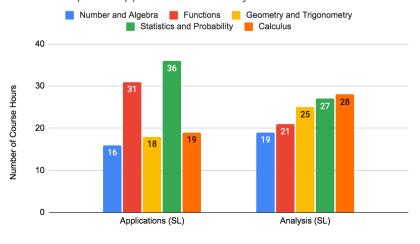
- IB Language & Literature HL
- IB History of the Americas HL
- IB Math Analysis SL
- IB Math Applications SL
- IB Psychology SL or HL
- IB Spanish: SL, HL, or Ab Initio
- IB Mandarin SL
- Theory of Knowledge

- IB Environmental Systems and Societies (ESS)
- IB Sports, Exercise, & Health Science SL
- IB Physics SL
- IB Biology HL
- IB Dance SL or HL
- IB Visual Art SL or HL

Note on IB Math Sequence:

- IB Math Analysis and IB Math Applications both prepare students to enter Calculus I at the college level. See curriculum model below.
- Students were placed in either course based on their sequence beginning in 8th grade, with no exceptions in consideration of performance or other factors. As of the 2023-2024 school year, all students will self-select their math course as we continue to strive for tracking-free education for all.

IB Math Topics - Applications vs Analysis



^{*}Student may qualify for a Diploma with Advanced Regents Distinction based on their Regents exam performance. However, we do not emphasize this in our program because we shift focus to the IB Diploma in 11th grade.

Grading Policies

GPA

What's Included:

- Through the 2018-2019 school year, the GPA includes only English, History, Math, Science, and World Language Courses.
- Beginning with the 2019-2020 school year, the GPA includes all classes.

How the Unweighted GPA is calculated:

- 1. Convert each of the student's numerical class grades (55-100 scale) to a 4.0 scale.**
- 2. Multiply the resulting numbers for each course by the number of course credits to translate into a point system.
- 3. Add all points for each class together and divide by the total number of credits.

**For the weighted GPA, IB SL courses are weighted with an additional 0.5 and IB HL courses are weighted with an additional 1.0 on the 4.0 scale.

RANKING

BP does not rank its current graduating students. However, the class Valedictorian and Salutatorian are recognized at graduation and are determined based on weighted GPAs.

GRADING POLICIES DURING COVID-19

"No Harm" Policy Adopted During Remote Learning:

Failing semester grades (below 65%), have been converted to "Ws" on transcripts as of the 2019-2020 School Year Semester 2. W stands for withdrawal and indicates the student opted not to complete the class as opposed to failing. A W is not factored into the GPA. Students do not earn credit for a W and may need to attend summer school or retake the class next year, if applicable.

Pass/Withdraw Option:

During both semesters of the 2020-2021 school year, students could opt for ALL grades for a semester to be converted to "P" (Pass: 65%+) and "W" (Withdraw: 64% or below).

2019-2020 School Year | Semester 2 (Spring 2020) Grade Calculation: Value-Add Approach

In-Person Learning Grade (February-March 13) Example: 80%



10% of Remote-Learning Grade (March 14-June)

Example: $80\% \times (0.1; 10\%) = 8$ value-add points



Semester 2 Grade

Example: 88%

2020-2021 School Year and Beyond

Brooklyn Prospect HS returned to its original semester grade calculation approach, but with more flexibility for late work submission.

Post-Secondary Outcomes: Class of 2021



CLASS OF 2021 ENROLLMENT: 96 STUDENTS AUGUST GRADUATION RATE: 97%

40% of Class Pursued the IB Diploma Program
70% of Diploma Program Students Earned Their IB Diploma
(90% completed the coursework, exclusive of CAS requirements.)

Post-Secondary Plans:

- 93% Enrolled in College
 - 83% in four-year colleges
 - 10% in two-year colleges
- 7% Alternative Plans
 - Workforce, military, gap year, athletic prep school

College Acceptances

A sampling | *Denotes Student Enrollment

Adelphi University* Alfred University* American University* Bard College* Barnard College Beloit College* Bennington College* Boston College* Boston University* Bowdoin College* **Bryant University** Bryn Mawr College* Canisius College Champlain College* Cheyney University, PA Clark Atlanta Clark University* Clarkson University Colgate University* College of Charleston College of the Atlantic* Colorado College Connecticut College Cornell University* **CUNY Baruch College*** CUNY Brooklyn College* Howard University CUNY City College* **CUNY College of Staten** Island* **CUNY Hunter College*** CUNY John Jay* CUNY Kingsborough CC* Juniata College **CUNY Medgar Evers** College* CUNY NYC College of

Technology*

CUNY Macaulay Honors College * Curry College* Dean College Delaware State University* **Denison University** Dickinson College* **Drexel University** Earlham College* Eckerd College* Elon University **Emerson College Emory University** Fairfield University Fashion Institute of Technology (FIT)* Fordham University* Franklin & Marshall College* Full Sail University* Georgetown University* Goucher College* Hampshire College* Hobart & William Smith* Ithaca College* James Madison University Johnson & Wales Kenyon College* Keuka College* Lafayette College Le Moyne College

LIM College* Lincoln University Long Island University* Loyola University Chicago Manhattan College Marist College* Marlboro College* Marymount Manhattan College McDaniel College McGill University* Mercy College* Montclair State University* Morehouse College* Mount Holyoke College* New York Institute of Technology* Nazareth College* New York University* Norfolk State University Northeastern University* SUNY Buffalo State* Oberlin College* Occidental College* Pace University* Pennsylvania State Pratt Institute* Princeton University* Quinnipiac University* Reed College* Rider University* Rochester Inst. of Tech.* SUNY Purchase College* Mercy College* Rutgers University, New Brunswick*

Saint Lawrence University Saint Michael's College* Saint Peter's University San Diego State University Sarah Lawrence College* Siena College Simmons College* Skidmore College* Smith College* Spelman College South Carolina State University Springfield College St. Francis College* St. John's University* St. Joseph's College* SUNY Albany* SUNY Alfred State College* **SUNY Binghamton*** SUNY Geneseo* SUNY Old Westbury* **SUNY ESS*** SUNY College of Technology at Canton* SUNY Fredonia* SUNY New Paltz* SUNY Oswego* SUNY Plattsburgh* SUNY Stony Brook* SUNY University at **Buffalo***

Syracuse University* Temple University* The New School* Tufts University* U.S. Marine Corps* Union College University of Colorado, University of MD, College Park* University of North Carolina, Greensboro* University of Pennsylvania* University of Pittsburgh* University of Richmond* University of Rochester University of San Francisco University of Vermont* University of Wisconsin, Ursinus College Utica College* Vassar College* Villanova University Virginia Tech* Virginia State University* Washington University in St. Louis Wellesley College* Wesleyan University* West Virginia University* Wheaton College MA Xavier University Yale University*

